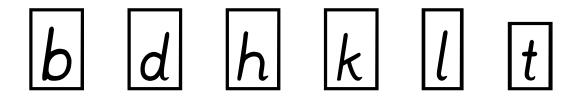


Ascenders (they are tall letters)




Descenders (they continue below the line)



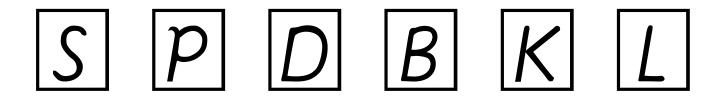
'i' has 2 shapes – one when it's on its own and one when it's in a word:



Other letters of the alphabet fit in this size of box:



Capital letters have a bigger box (you need them for things like names)



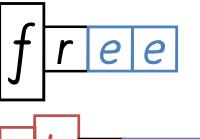
Where the boxes change colour on the adult list this shows a different sound in the word string – e.g. 'ack' becomes 'eck' – 'back' becomes 'beck'. The changes can come at the beginning, middle or end of the word.







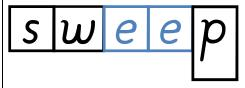
(You cannot sound the words in this list out – you have to know the sound that 'ee' make together. You also need to be able to sound 'sh' and 'th')



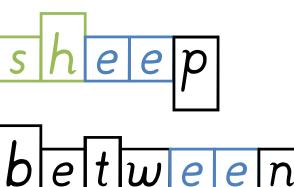






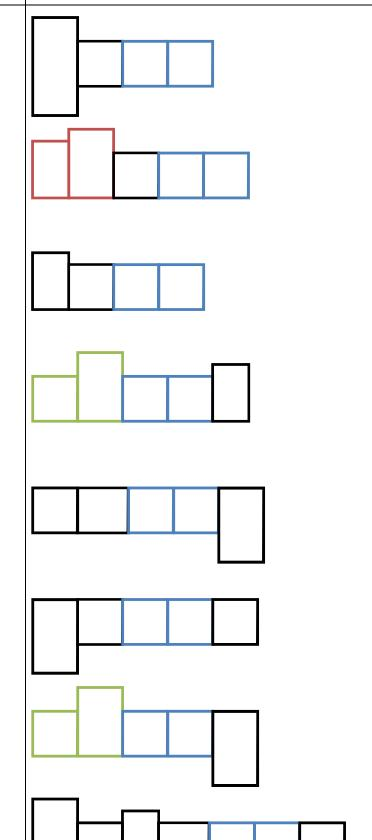






Child's copy

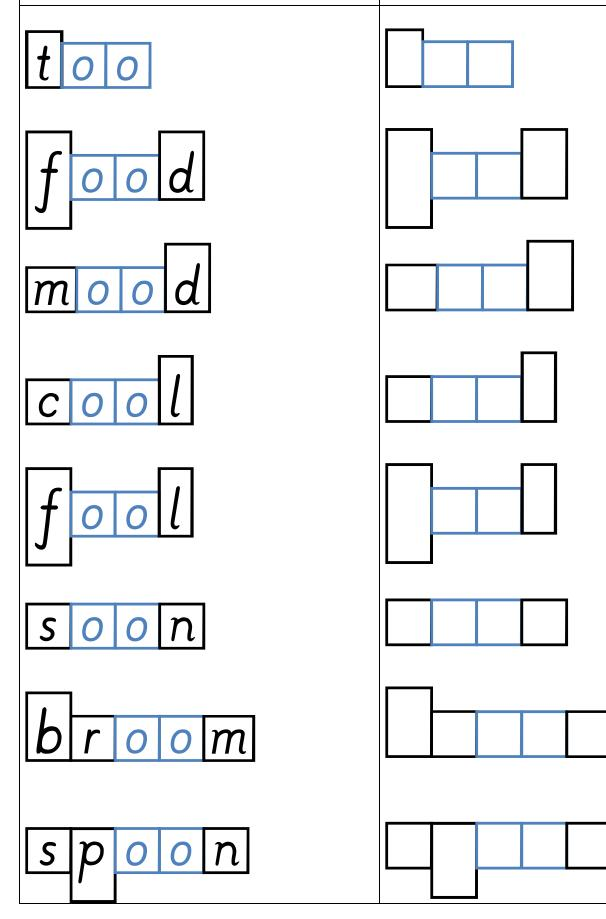
S



List 66: Adult's copy (You cannot sound the words in this list out – you have to



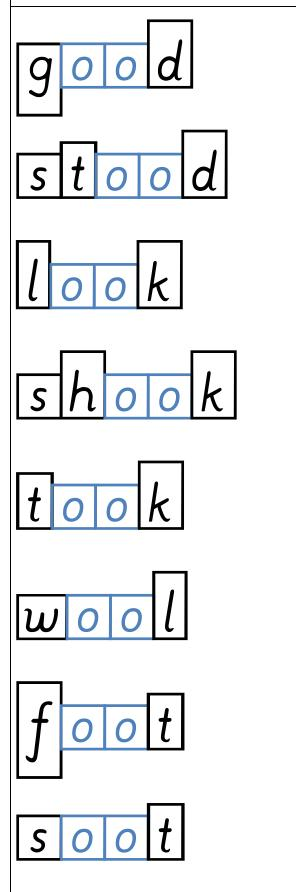
know the sound that 'oo' makes together)

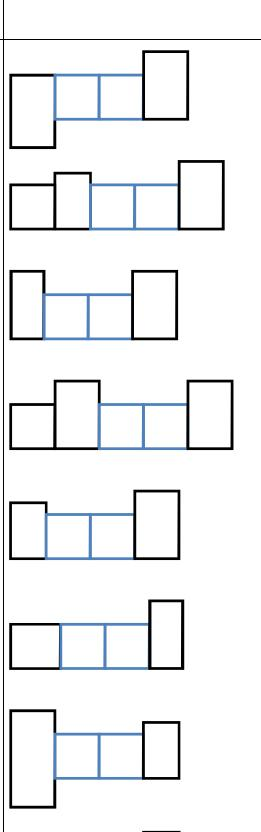


List 67: Adult's copy (You cannot sound the words in this list out – you have to



(You cannot sound the words in this list out – you have to know the **second sound** that 'oo' can make together. **It's different from list 66**)



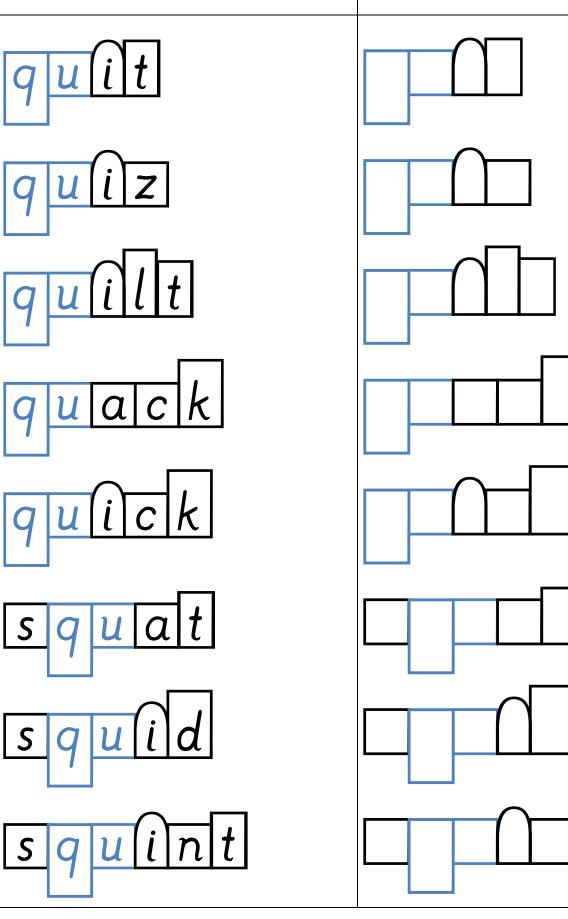




List 68: Adult's copy (You cannot sound the words in this list out – you have to



know the **sound** that 'qu' makes together)



List 69:



Adult's copy (You cannot sound the words in this list out – you have to know the **sound** that 'ai' make together. It sounds like `ay′)

